

Eureka College 2020 - 2021



Our Mission

The Office of Career Development's mission is to provide students and alumni of Eureka College with the best available resources to prepare for and find employment in today's world.

Fulfilling our Mission

Students will prepare for their future careers through access to services such as career counseling, interest inventories, resume development, jobsearch assistance, career fairs, alumni mentoring, internship guidance, and more.

The Office also provides resources and information for students planning to further their studies in advanced degree programs at other institutions. The Office of Career Development strives to help students take what they've learned and experienced at Eureka College, and apply it towards finding meaningful work as capable professionals.

96% of EC grads are employed or continuing their education within 6 months of graduation.

Career Services Include:

Selecting a major
Resume and cover letter development and feedback
Mock/practice interviews
Informational interviews
Exploring and defining career options
Developing job search strategies
Obtaining career-related experience
Identifying and connecting with prospective employers
Post-Graduate school research and application reviews
Career Assessments
Values, Interests, Personality, Skills Assessments

CONTENTS PAGE 1

TABLE OF CONTENTS

2	EXECUTIVE SUMMARY
3	FIRST DESTINATION STUDY RESULTS
4	DETAILED OUTCOMES
5	DEPARTMENT OUTCOMES
6	INTERNSHIP PARTICIPATION
7	CONTINUING EDUCATION
8	EMPLOYERS
9	STUDENT EXPERIENCE



Executive Summary

The First Destination Study/Outcome Survey is prepared annually by the Office of Career Development to summarize the post-graduation outcomes of Eureka College graduates. This report includes data from undergraduates earning degrees from the graduating classes between July 1, 2020 and June 30, 2021 (August 2020, December 2020, and May 2021). The standards utilized to define the graduation class are consistent with the definition used by the U.S. Department of Education in gathering education statistics for the IPEDS database. This year's survey continues to follow questions designed and developed by the National Association of Colleges and Employers (NACE) standards and protocols.

The term "knowledge rate" defines the percent of graduates for which we have reasonable and verifiable information concerning the graduates' post-graduation career paths. Data was collected via graduation surveys, online surveys, telephone and email solicitations, alumni records, social media research, and input from faculty, staff, employers, friends, and family. The knowledge rate allows for multiple sources of data, not just survey responses.

The term "career outcome rate" is the percentage of graduates who are engaged in a career outcome. This percentage is calculated by dividing the number of students who are employed (full or part-time), continuing their education, or engaged in volunteer service or military service by the total number of students for which we have reasonable and verifiable information.

The Office of Career Development would like to express sincere appreciation to Lue Carley, Career Development student worker, who helped collect, compile, and organize this information.

On a personal note...

Much of 2020 - 2021 has been unprecedented. The covid-19 pandemic brought about changes that have greatly altered the way people learn, work, and define success. The First Destination Study results at Eureka College have shown these changes as well. The knowledge and outcome rate is slightly lower this year. This is partly due to limited face-to-face contact which lessened the typical personal connections I'm able to make with students.

Fear of the unknown combined with limited social connections have caused mental health issues to rise, and Eureka College graduates, along with workers around the world, are re-evaluating their reasons for working, redefining their purpose, and making changes towards what they truly value in life. Not all of these changes are bad. Redefining purpose is good. It allows us to determine why we do what we do, and readjust our path towards a more clearly defined goal. I am hopeful that in the upcoming years we'll see workers more satisfied in meaningful careers that align with their values and personal mission in life. For many, the road to discover one's "why" might not be direct, but as we all know, the journey is just as important as the destination. You might think students "choosing" not to work would make me frustrated. In the past it would have, but this year it doesn't. I care for the students. They're more than just outcomes. They're defining their purpose which leads to contentment, and finding one's purpose is far more important than finding a "job".

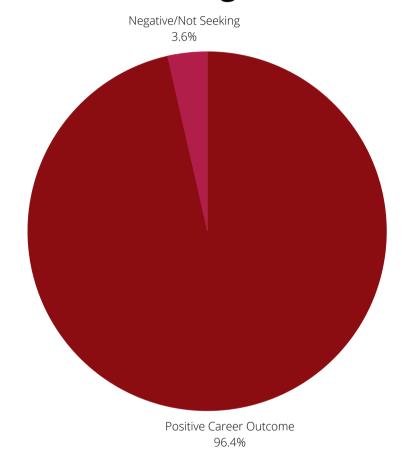
Kelly Bay

Director of Career Development

First Destination Study

August 2020 December 2020 May 2021

96% Positive Outcome 92% Knowledge Rate

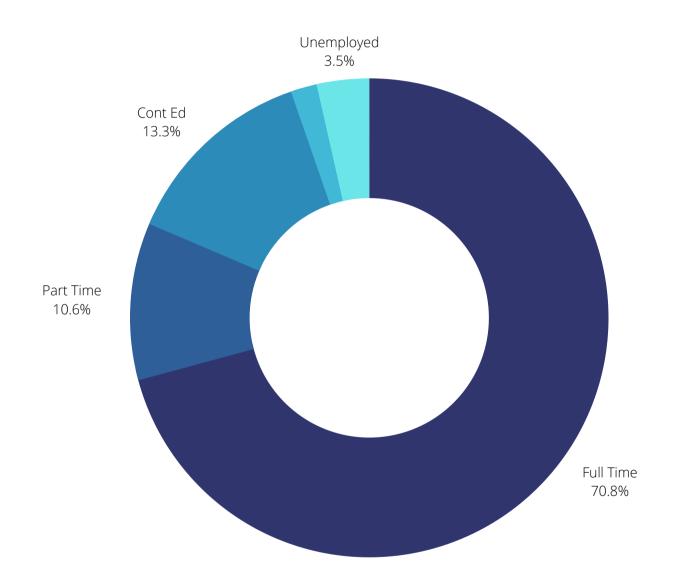


Number of graduates from August 2020, December 2020, & May 2021 - 123

Number of graduates with verifiable data - 113

Number of those graduates seeking or not-seeking employment - 4

First Destination Study Detailed Outcomes



Number of graduates employed full-time - 80 Number of graduates employed part-time - 12 Number of graduates continuing their education - 15 Number of graduates who entered the military - 2 Number of graduates not-seeking or unemployed - 4

BY MAJOR

BY MAJOR

OVERALL				
1		%		

EDUCATION

Elementary Education 100% Education (Middle Grades) 100% Special Education 100% Mathematics (Secondary Education) 100% Social Science (Secondary Education) N/A English (Secondary Education) 100%

90%

FINE & PERFORMING ARTS BY MAJOR

Art	66%
Digital Media & Design	100%
Music	100%
Theatre Arts	100%

92%

<u>HUMANITIES</u>

Communication	100%
English/Literature	100%
English/Writing	66%
Philosophy & Religion	100%
Hispanic Studies (Spanish)	100%

100%

SCIENCE & MATHEMATICS BY MAJOR

Biology	100%
Chemistry	N/A
Kinesiology/Exercise Science	100%
Kinesiology/Athletic Training	100%
Mathematics	100%
Enviornmental Studies	100%
Environmental Science	100%

96%

SOCIAL SCIENCE & BUSINESS BY MAJOR

Accounting	100%
Agricultural Business (Individualized)	100%
Business Administration	95%
Criminal Justice/Sociology	100%
History & Political Science	100%
Psychology	100%
Sociology & Psychology	66%
Sports Managment	100%

Internship Participation

During Summer & Fall of 2020 and Spring of 2021, 28 students participated in internships on or off campus. Due to restrictions placed on employers by the covid19 pandemic, this number was much lower than in previous years. As a result, the Eureka College campus expanded on-campus internships for students in many departments providing valuable experiential learning opportunities. Below are the various sites that hosted Eureka College students during the 2020 - 2021 school year.

Internship Sites

Bradley University Strength & Conditioning BRelentless Training - Morton, IL Eureka College Athletics
Eureka College Career Services
Eureka College EVS Tree Mapping
Eureka College Literary Magazine
Eureka College Office of Student Life
Eureka College Peer Mentoring
Eureka College Psychology Department
Eureka College Strength & Conditioning
Eureka College Sustainability
Eureka College Recycling

Eureka College Ronald Reagan Museum

GAH Elite Performance, Fairbury, IL
Heritage Health, Chillicothe, IL
Hubner Industries, West Lebanon, IN
Legacy Solar, Roanoke, IL
Lick Creek Golf Course, Pekin, IL
Menards, Pekin, IL
Monmouth Police, Monmouth, IL
Parklands Foundation, Normal, IL
Peoria East Paladins, East Peoria, IL
St. Thomas School Coaching, Peoria, IL
The Performance Lab –Normal ,IL
Wildlife Prairie Park, Hanna City, IL
Woodford County Sheriff, Eureka, IL













Graduate & Professional Schools

Aurora University
Briar Cliff University
California Institute of Integral Studies
Columbia University
Dominican University
Eastern Illinois University
Illinois State University
Lincoln Christian University
Logan University
Michigan State University
RS&A Latent Print Examiner Training Academy
University of Concordia - Chicago
Walden University



EMPLOYERS •••••••• PAGE 8

Employers

Abigail Vaessen Photography

AC Central School
ACC Electronix
Addus HomeCare
Agritech Research, LLC

Alpha to Omega Movers, Inc.

Aperion Care

Apostolic Christian Home Bon Appetit Management Camp of Champions USA

CCMSI

Champaign Poice Department

Collider

Condominium Owners Association

Cox Transfer, Inc.

East Peoria Dental Group Eastern Illinois University

Eli's Coffee Shop Eureka College Family Core

Fieldcrest Elementary School

Fountaindale Library G&D Integrated

Greater Family Health Center

Hal Smith Restaurants Hall Elementary School Havana High School Holy Cross Catholic School

Horace Mann

i3 Broadbrand Illini Central Grade School

Kep's Sports Bar & Grill Kloeckner Metals Corporation Lakewood Animal Hospital

LaSalle County Detention Center

LinkedIn

Lonewolf Concrete, Inc. Lutheran Social Services Lyric Opera House of Chicago

McDonalds

Michigan State University

Minonk Police Department Missouri Division of Finance Normal Police Department

Norwood Middle School

OSF Healthcare Outpost Restaurant Pacific Ethanol

Parkside Elementary PDC Laboratories

Pearce Community Center

Pekin Park District

Peoria Area Veterinary Group Peoria Christian Middle School Peoria County Bright Futures Peoria Heights Grade School

Peterson Chevy

Pizza Hut

Platinum Insurance Group

Rivian RKD Group

Rocky Mountain College Schnell & Hancock, PC Sharon Healthcare Pines Snappers Bar & Grill Snyder Village Home Care

Starbucks State Farm StraightUp Solar

Super 8 Target TASC

Thompson Farms
Time to Shine

Top Dog Pet Grooming and Boarding

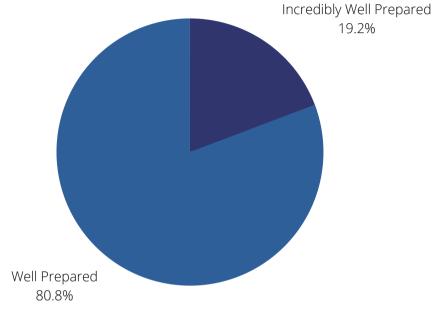
United States Army
United Stated Navy

Unity Point Health - Unity Place Washington District Library Washington Elementary School

Windsor CUSD
Woodford County

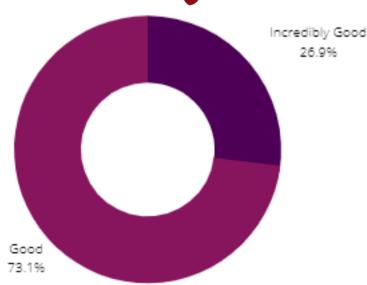
"How Well Did Eureka College Prepare You?"





"Was Your Eureka Education a Good Value?"





First Destination Study 2020 - 2021

